ADPRO PRO <u>Series</u> Passive Infrared Perimeter Intrusion Detector



The complete new portfolio of ADPRO PRO E-PIR Perimeter Intrusion Detectors (PID) were engineered to provide extraordinary reliability and accuracy. This new generation of PIRs evolved from the Xtralis defense-grade perimeter protection technology and our proven series of ADPRO PRO PIRs.

Utilising Passive Infrared (PIR) technology and combining it with precision mirror optics, employing the latest digital signal processing (DSP) and an environmental adaptive circuitry - this provides the exceptional reliability of detection while minimising nuisance alarms.

ADPRO PRO E-Series detectors achieve unsurpassed performance even under precarious environmental conditions. The ADPRO PRO E-Series PIR detectors are available in a variety of models to optimally address your perimeter, performance, and budget needs.

PRO E-Series - Extraordinary Features

Complete New Housing Design

- Designed for wall and pole mounting no additional adaptors required
- Integrated cable management no visible cable routing directly from mounting surface
 Designed for one-man installation with the iCommission tool which allows for wireless control
- of the PIR detectors via the iCommission application installed on a smartphone or tablet PC
- Simple on-site exchange of the filter module (window) no detector factory overhaul
- Sophisticated 3D-tamper (pan/tilt/move) protection including a compass (slow panning)
- Detection of attempted removal from mounting surfaces also includes cable managed bracket
- Prepared for further enhancements and options such as IP connectivity, wireless communication or even battery operation (in combination with renewable energy sources)

ADPRO PRO E-400H SLR — Superior Long-Range

- The "flagship" of ADPRO PRO E-detector series is worldwide the one and only "SLR"-PIR-PID with a nominal range of 200m (650ft).
- Save installation cost due to reduced poles, cabling, number of detectors and installation time

"360PROtect™" Technology - Near Surrounding Area Surveillance

- Special tamper protection of the detector eliminating creep zones
- 360PROtect[™] covers the area between up to 1m behind the detector and 8m in front of it

Detector Masking

 Manipulation, vandalism, and/or tampering of the detector's input capability with objects such as metal, plastics, paper or sprayed paints or lacquers in close proximity to the detector are detected and indicated as required by EN and upcoming IEC-standards for perimeter detectors

Quick Setup

- No hardware programming via DIP-switches
- Via standard RS-485-communication or optional IP-module all parameters can be adapted

Data Sheet

Product Highlights

PRO E-Series detectors deliver exceptional savings of time and total cost of ownership.

- IP66-rated housing for all models
- iCommission for one man commissioning and installation
- Integrated Cable Management
 Invisible cable routing for tamper protection
- Remote configuration and alarm management via RS485-communication
- Auto-sensing supply voltage
- 10.5-30 VDC and 24 VAC
 Low power consumption ideal for wireless and solar applications
- Double-knock functionality of two detectors results into 7 detection zones, managed by FastTrace 2E /iFT-Series/CamDisc E/ ipVG-Series for accurate visual verification

Providing maximum tamper protection

- "360PROtect™" Technology near surrounding area surveillance, as a special tamper protection of the detector - from 1 m behind the pole/ wall up to 8m - eliminates all creep zones
- Detects attempted removal from mounting surface
- Advanced 3D-tamper detection signals an alarm if detector alignment is altered
- Detector masking detection
 Up to 4 m (13 ft) mounting height
- to minimise the risk of vandalism
- Digital compass detects very slow horizontal misalignment

Highest reliability of detection — minimising nuisance alarms

- Directional discrimination for additional 60% nuisance alarm reduction (D-models only), allowing for right-to-left or left-to-right intrusion alarms only
- Heater and heavy-duty silicon wafer front window for -40° to +60° C (-40° to 140°F) operating temperature, ideal for extreme environments (standard for H-models)
- Detection of intruders crawling, walking or running at speeds from 0.2 to 5 m/s (0.7 to 16 ft/s)
- Ultra-low nuisance alarm rate thanks to advanced digital signal processing (DSP), and adaptive threshold discrimination
- A creep zone blinder eliminates strong lateral IR radiation from nearby external sources. The blinders make the detection more reliable and unsusceptible against false alarms caused by, e.g., big lorries, generators or machines which are directly located in the direct proximity of the PIR detector

Accessories

- iCommission One-Man-Commissioning-Tool including iCommission-App for remote controlled tilt adjustment
- PRO E-Tool configuration, commissioning,
- analysis and remote control software • IFM-485-ST - PC interface module for PC-
- based installation, commissioning, maintenance and alarm management of all PRO detectors
 CT PRO 2 - wireless walk-tester (2.4 GHz)
- CT PRO 2 wretess wark-tester (2.4 GHz) for all PRO detectors
 CH4000404
- CH18000101 Alignment telescope PRO E series incuding adapters
- CH11001201 A pair of telescope adapters for PRO E detectors
 PRO E-IPM - optional build-in IP-Module for
- PRO E-IPIM optional build-in IP-Module for PRO E-detectors for a direct communication to a receiver PC, a FastTrace/IFT or HeiTel CamDisc/ipVG device (High Level Interface) via an Ethernet network
 - ADPRO[®]

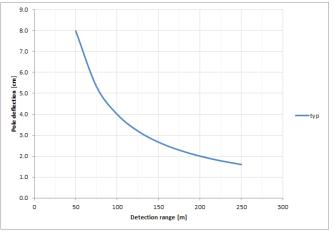
360PROtect[™] - Near Surrounding Area Surveillance

This Xtralis technology provides special tamper protection for all ADPRO PRO E-detectors. This innovation provides protection from 1 m behind the pole/wall installation up to 8 m - completely eliminating all creep zones. Cost savings and superior protection are realized with one ADPRO PRO E-detector; creep zones are eliminated and the areas behind and aside the detector are monitored. Regarding tamper security 360PROtect[™] technology puts ADPRO PRO E-detectors unambiguous on leading position.

Pole Deflection

A small deflection will influence the detection range and can cause a significant number of false alarms. The following chart gives an overview showing the allowed pole deflection at various detection ranges.

E.g. a detection range of 200m requires a pole with maximum 2cm deflection under all environmental conditions. A detection range of 100m requires a pole with maximum 4cm deflection.



ADPRO PRO E-Wireless Detectors - powered by Inovonics EchoStream[®]

Based on same technical specifications as wired models, Xtralis offers a supplemental range of wireless ADPRO PRO-E detectors with Inovonics´ built-in RF module EN1941 for North America/ Australis, New Zealand or EE1941 for Europe:

PRO E-18WRFe, PRO E-18WRFn, PRO E-45RFe, PRO E-45RFn, PRO E-100RFe, PRO E-100RFn

 PRO E-100RFe, PRO E-100RFn
 [-RFe = 868 MHz (EU) / -RFn = 911 MHz (USA, Australia, New Zealand)]

 These detectors transmit alarms and fault messages one way wireless to an Inovonics receiver e.g. EE4232MR/EN4232MR or EE4216MR/EN4216MR.

The Inovonics Commercial Mesh Network has been specifically developed for commercial applications to provide the most cost-effective solution for a wide range of applications in a wireless sensor network.

Reliability

Inovonics EchoStream 868/900MHz radio utilizes a unique frequency hopping, spread spectrum technology to meet the demands of an increasingly cluttered wireless world.

Flexibility

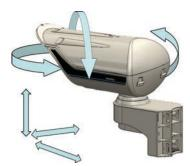
The flexibility of wireless is a necessity in today's dynamic commercial environments. The selfconfiguring EchoStream Commercial Mesh Network allows you to adapt to changing floor plans and requirements in a matter of minutes. New sensors can be added to the network as fast as they can be mounted.

Scalability

The EchoStream Commercial Mesh Network's backbone of intelligent repeaters EE5000/EN5000 can extend coverage to thousands of sensors across entire commercial campuses.

Battery Life Time

Under normal operating conditions a battery life time of 2 years with Alkaline batteries can be achieved. Depending on environmental conditions of operation, number of events and other site-specific influences, a battery replacement may be required earlier. The integrated intelligent power management handles different power sources to optimize the PIR's battery life time. For instance the use of Lithium batteries or external solar and power storage module will extend the battery life time.



Sophisticated Tamper Protection

All ADPRO PRO E-detectors monitor:

- opening of detector housing and mounting bracket cover
- horizontal, vertical and pitch alignment
- slow horizontal movements with the help of an integrated switchable digital compass
- removal from mounting surface

These features fullfill the highest tamper protection requirements and ensure reliable operation in the highest graded security applications.

ADPRO PRO-E Detector Outputs

All ADPRO PRO E-detectors have 3 free programmable outputs for alarms from:

- PIR-sensor, 360PROtect[™] or masking detection
- fault events caused by the power supply, exceeded temperatures, faulty heating device, masking detection or watch-dog
- tamper alarms of housing cover, cable managed bracket cover, misalignment and removal from mounting surface attempts

All high-performance detectors (H-versions) offer additionally two independent outputs for alarms from:

 360PROtect[™], masking or alarm zone or other events

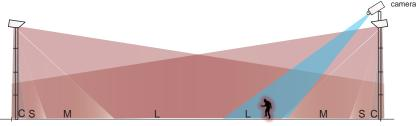
For plug & use, all outputs are set to standard compliant default settings, which can be changed easily with the ADPRO PRO E-Tool software.



Double-Knock Functionality

ADPRO PRO E-100, PRO E-100H and PRO E-400H pointed at each other and linked together via an intrusion control panel or management station deliver "double knock" functionality. By cross zoning two detectors additional sub-zones are created, which can then be used for precise alarm localisation and subsequently camera positioning. This results not only in an ideal image section, but also in less false alarms, caused by wild animals or other environmental reasons.

Additionally optimally zoomed-in images can be used by video analytic functions of remote video gateway system like ADPRO FastTrace 2E, iFT and HeiTel CamDisc E and ipVG-Series for "triple knock" verification and response by operator in an alarm receiving center (ARC).



C=creep zone S=short range M=mid range L=long range

When an intruder appears, PIR alarms are activated and camera streams to ADPRO FastTrace 2E, iFT, CamDisc E or ipVG-Series for visual verification and response by operator.

Operation in low visibility with ADPRO FastTrace 2E/iFT-series

A fog detection input on the ADPRO FastTrace 2E/iFT and iFT-E allows PRO E-Series detectors to operate in poor visibility. When two PRO E PIR detectors are paired in an intelligent double-knock and the fog detection input is activated, the system automatically turns off the ATD of both PIR detectors, sets the sensitivity to the maximum and puts them into single knock in order to improve the detector's performance.

Recommended Ranges and Positioning

ADPRO PRO E-series detectors offer the best value per foot of coverage when compared to similar effective intrusion detection technologies. ADPRO has pushed the limits of the PIR technology to new frontiers, thus making it the ideal choice for cost conscious decision makers unwilling to compromise on security.

Longer perimeters are easily divided into sections not exceeding the nominal range of the chosen detectors. The PRO E-detectors are designed to provide gap-free coverage in, around and behind the mounting location.

Mounting

Recommended mounting height is 2.5 - 4 m (8 - 13 ft). All PRO E-detectors are ready-to-use on walls or poles without any adaptors and have an integrated tamper-monitored cable managed bracket.

iCommission™

All detectors can be vertically aligned with a smartphone or tablet PC e.g. during walk-test remotely with the optional use of iCommission. With the help of iCommission one engineer can mount, aline, and fine-adjust a detector - one man commissioning for noticeable cost and time savings.



Remote Service

All detectors are equipped with a two-way data port. Using the ADPRO PRO E-Tool software via the IFM-485-ST interface, configuration details and live signals, as seen by the detectors, can be changed and reviewed remotely.

The IFM-485-ST interface module and the ADPRO PRO E-software are very helpful during both the installation process, but also during operation later on. For example, detector configuration changes can be applied in real time without climbing any ladders.

Applications

- Outdoor perimeter and area detection:
- solar fields
- pipelines
- logistic centers
- scrap merchants
- warehouses
- Fence-line protection
- Anticipating and proactive video surveillance
- Providing reliable detection for remotely monitored and detector activated CCTV systems for maximum Central Monitoring Station profitability
- Conditional triggering of CCTV, PTZ and dome cameras
- Conditional triggering of video-switchers for event-driven CCTV

System Design Considerations

It is considered good design practise to terminate a detector's field of view with a barrier if the PIR field of view exceeds the desired detection zone, especially if it borders onto unknown or busy terrain. Wire mesh fence alone will not work, a closed surface area is necessary, wood or plastic materials are perfectly suitable.

For more details and a professional system design we strongly recommend to refer to the "*Planning and Commissioning Manual*" on:

www.xtralis.com/ADPRO_PRO_E_Detectors





Technical Specifications

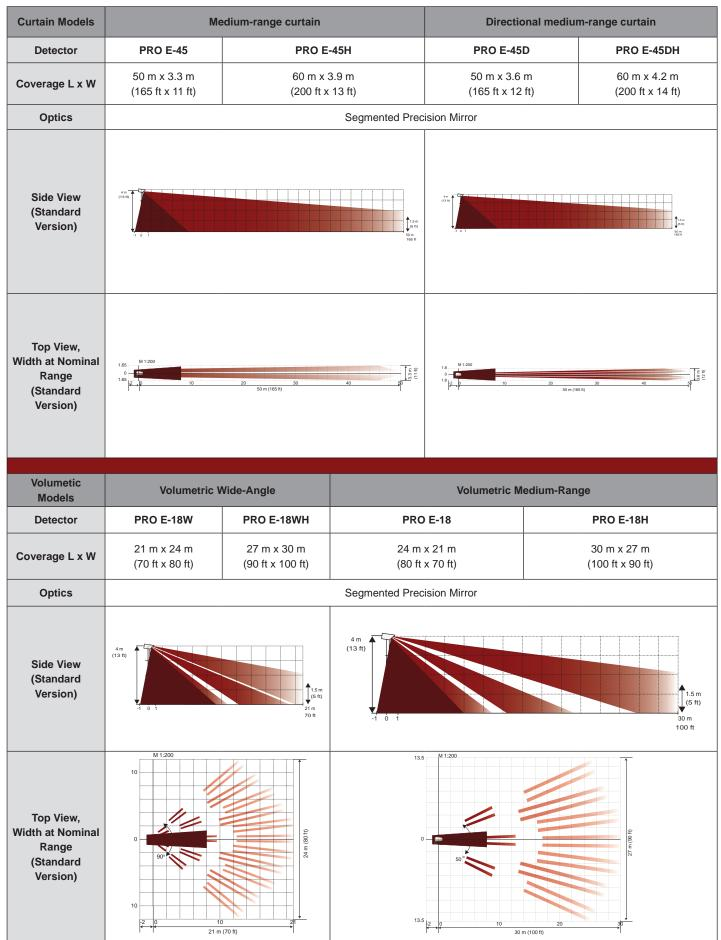
Specification / Model	PRO E-18	PRO E-18H	PRO E-18W	PRO E-18WH	PRO E-30	PRO E-40	PRO E-45	PRO E-45H
Item Code	CH10055001	CH10055101	CH10053001	CH10053101	CH10063001	CH10073001	CH10023001	CH10023101
Detection principle	Volumetric m	edium-range	Volumetric wide-angle		Volumetric medium-range		Curtain, medium-range	
Nominal range (L x W), width at nominal range	24 m x 21 m (80 ft x 70 ft)	30 m x 27 m (100 ft x 90 ft)	21 m x 24 m (70 ft x 80 ft)	27 m x 30 m (90 ft x 100 ft)	30 m x 20 m (100 ft x 65 ft)	40 m x 10 m (130 ft x 33 ft)	50 m x 3.3 m (165 ft x 11 ft)	60 m x 3.9 m (200 ft x 13 ft)
Angle of beam (angle of aperture, AA)	5	50° 90° 50° 15° 3.8°				3.8°	3.8°	
360PROtect™ - Near Surrounding Area Surveillance	-1 m up to +8 m (-3 ft up to +26 ft)							
Spectral response	8-14µ, double filtered							
Filter (Front Window)	Standard versions: HDPE-Filter, IR transmissive / H-Versions: Silicon Wafer							
Pyroelectric Sensor (differential)	single-channel							
Detection speed range	0.2 - 5 m/s (0.7 - 16 ft/s)							
Alarm outputs (free programmable)	3	5	3	3	3	3	3	3
Alarm settings (free programmable)	Alarm in Main Zone; Alarm Creep Zone (360PROtect); Pulse Count; Alarm Tamper Bracket Switch, Alarm Cover Switch, Alarm Detector Alignment, Alarm Antimasking, Alarm Fault (Power Supply, Temperature, Heating)					arm Detector		
Output load (max.)	3x (Standard) / 5x (H-version) Solid State Relais 75 mA max. @ 60 $\rm V_{_{\rm DC}}$							
Alarm indicator	Internal LED (during commissioning)							
Data-Interface	RS-485, 9600 baud/s // on-board							
Adjustments via Tool-Software - Sensitivity	50 - 150% (default 100%)							
- Range	n.a							
Cable feed (diameter)	Rubber seal for 4x 5-8mm cables and 4x 1-2mm wires							
Cable termination (screw terminals)	Ø: 0.255 - 1.29 mm; A: 0.05 - 1.31 mm²; AWG: 30 - 16							
Supply voltage			1	0.5 - 30 V _{DC} , 24 V _{AC}	±15% auto-sensi	ng		
Supply current		approx.	. 18 mA @ 12 V _{DC} ,	12 mA @ 24 V _{DC} , 3	80mA @ 24 V _{AC} (@	2 +25°C), excluding	g heater	
Heater power (H-versions only)			app	rox. 0.5 W / ~41 m/	A @ 12 VDC and -	40°C		
Operating temperature and temperature compensation		Sta H	I-version with Silic	HDPE-filter (no he on Wafer and heate ensation over entire	er: -40 °C to +60 °C	C (-40 °F to +140 이) °F) F)	
Housing material				Luran®	S (ASA)			
IP-Rate				IP	66			
Mounting			Wall and pole	mounting — cable i	managed bracket	(CMB) included		
Weight (incl. cable managed bracket)	approx. 1.51 kg (3.33 lbs)	approx. 1.65 kg (3.64 lbs)	approx. 1.51 kg (3.33 lbs)	approx. 1.65 kg (3.64 lbs)	approx. 1.51 kg (3.33 lbs)	approx. 1.51 kg (3.33 lbs)	approx. 1.51 kg (3.33 lbs)	approx. 1.65 kg (3.64 lbs)
Dimensions (L x W x H)			358 m	m x 188 mm x 290	mm (14.1" x 7.4" ›	k 11.4")		
Country of Origin			D	esigned in Switzerl	and // Made in Chi	na		
CE (incl. RoHS II, REACH, WEEE)	All ADPRO P	RO E-Series produ	ucts comply with th	e following EU dire	ctives: 2014/30/El	J EMC, 2001/95/E	C GPS and 2011/6	5/EU RoHS2.
Warranty				24 m	onths			
HS Code (Commodity Code)	8543 7090 99							
ECCN-Export Control Classif. Number	EAR-99							
Standards & Regulations	EN 50130-4:2011, EN 61000-6-3:2007 + A1:2011, EN 62368-1:2014, EN 50581:2012							

Technical Specifications

Specification / Model	PRO E-45D	PRO E-45DH	PRO E-100	PRO E-100H	PRO E-400H	
Item Code	CH10023201	CH10023301	CH10033001	CH10033101	CH10100001	
Detection principle		al, medium-range	Curtain, long-range	Curtain, long-range /	Curtain, superior long-range	
· ·				precision glass mirror	/ precision glass mirror	
Nominal range (L x W), width at nominal range	50 m x 3.6 m (165 ft x 12 ft)	60 m x 4.2 m (200 ft x 14 ft)	120 m x 2.9 m (400 ft x 9 ft)	150 m x 3.3 m (500 ft x 11 ft)	200 m x 5.1 m (650 ft x 17 ft)	
Angle of beam (angle of aperture, AA)	4°		1.3°			
360PROtect™ - Near Surrounding Area Surveillance	-1 m up to +8 m (-3 ft up to +26 ft)					
Spectral response	8-14µ, double filtered					
Filter (Front Window)	Standard versions: HDPE-Filter, IR transmissive / H-Versions: Silicon Wafer					
Pyroelectric Sensor (differential)	dual-channel triple-channel					
Detection speed range	0.2 - 5 m/s (0.7 - 16 ft/s) 1 - 3 m/s (3.3					
Alarm outputs (free programmable)	3	3 5 3		5	5	
Alarm settings (free programmable)	Alarm in Main Zone; Alarm Creep Zone (360PROtect); Pulse Count; Alarm Tamper Bracket Switch, Alarm Cover Switch, Alarm Detector Alignment, Alarm Antimasking, Alarm Fault (Power Supply, Temperature, Heating)					
Output load (max.)	3x (Standard) / 5x (H-version) Solid State Relais 75 mA max. @ 60 $\rm V_{\rm \tiny DC}$					
Alarm indicator	Internal LED (during commissioning)					
Data-Interface	RS-485, 9600 baud/s // on-board					
Adjustments via Tool-Software - Sensitivity	50 - 150% (default 100%) 50 - 150% (default 100%)			50 - 150% (default 100%)		
- Range	n	.a.	60/72/84/96/108/120 m	75/90/105/120/135/150 m	132/145/176/198/200 m	
Cable feed (diameter)	Rubber seal for 4 x 5 - 8 mm cables and 4 x 1 - 2 mm wires					
Cable termination	Screw terminals 0.34 mm ² to 1,5 mm ² (AWG 28 -16)					
Supply voltage		10.5	\cdot 30 V _{DC} , 24 V _{AC} ±15% auto-se	ensing		
Supply current		approx. 18 mA @ 12 V _{DC} , 12	mA @ 24 V _{DC} , 30mA @ 24 V _A	_c (@ +25°C), excluding heate	er	
Heater power (H-versions only)		approx.	0.5 W / ~41 mA @ 12 V _{DC} ar	nd -40°C		
Operating temperature and temperature compensation		Standard version with HD H-version with Silicon V Full compensa	PE-filter (no heater): -20 °C to /afer and heater: -40 °C to +6 tion over entire operating tem	o +60 °C (-4 °F to +140 °F) 60 °C (-40 °F to +140 °F) aperature range		
Housing material		· · ·	Luran [®] S (ASA)			
IP-Rate			IP66			
Mounting		Wall and pole mou	nting — cable managed brac	ket (CMB) included		
Weight (incl. cable managed bracket)	approx. 1.51 kg (3.33 lbs)	approx. 1.65 kg (3.64 lbs)	approx. 1.65 kg (3.64 lbs)	approx. 1.65 kg (3.64 lbs)	approx. 1.65 kg (3.64 lbs)	
Dimensions (L x W x H)		358 mm x	188 mm x 290 mm (14.1" x 7	.4" x 11.4")		
Country of Origin		Desig	ned in Switzerland // Made in	China		
CE (incl. RoHS II, REACH, WEEE)	All ADPRO PRO E-Serie	es products comply with the fo	llowing EU directives: 2014/3	0/EU EMC, 2001/95/EC GPS	and 2011/65/EU RoHS2.	
Warranty			24 months			
HS Code (Commodity Code)			8543 7090 99			
ECCN-Export Control Classif. Number	EAR-99					
Standards & Regulations	EN 50130-4:2011, EN 61000-6-3:2007 + A1:2011, EN 62368-1:2014, EN 50581:2012					

Nominal Detection Ranges

Detector Overview



Nominal Detection Ranges

Detector Overview

Curtain Models		Long-range curtain			
Detector	PRO E-100	PRO E-100H	PRO E-400H		
Coverage L x W	120 m x 2.7 m (400 ft x 9 ft)	150 m x 3.3 m (500 ft x 11 ft)	200 m x 5.1 m (650 ft x 17 ft)		
Optics	Segmented Precision Mirror	Precision Glass Mirror			
Side View (PRO E-100)	a S d d d d d d d d d d d d d d d d d d	e.			
Top View, Width at Nominal Range (PRO E-100)	1.35 M 1200 0 1.38 p 2 p 1 0 20 30	40 60 70 80 120 m (400 tij	90 100 110 10 90 100 100 100 10 90 100 100 100 100 100 100 100 100 100 1		
Volumetric Models		Volumetric Medium-Range			
	PRO E-30	Volumetric Medium-Range	PRO E-40		
Models	PRO E-30 30 m x 20 m (100 ft x 65 ft)	Volumetric Medium-Range	PRO E-40 40 m x 10 m (130 ft x 33 ft)		
Models Detector	30 m x 20 m	Volumetric Medium-Range	40 m x 10 m		
Models Detector Coverage L x W	30 m x 20 m		40 m x 10 m		

Benefits and Value Propositions

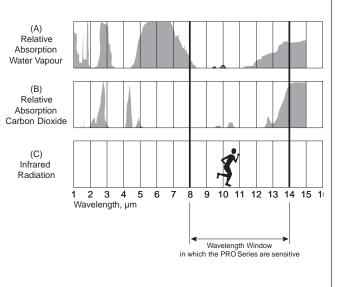
Intrusion detection - an "electronic fence" - in combination with alarm verification - video surveillance - protects property and prevents sabotage. Technologies from Xtralis anticipate disasters by giving users time to respond before life, critical infrastructures or business continuity is compromised.

- "360PROtect™": Near Surrounding Area Surveillance for earliest detection of sabotage attempts and elimination of creep zones. 360PROtect™ results in less detectors, less poles and thus lowest total cost of ownership (TCO)
- "Detector Masking Detection": Efficient means to detect attempts to defeat the detector by manipulating (masking) with material impermeable to infrared energy, such as paper, tape, film, or spray, typically during normal business hours when the security system is disarmed. "CMB Integrated": The integrated cable managed bracket (CMB) allows completely hidden cable routing and makes tamper attacks very difficult
- "PA Integrated": The completely new PRO E-detector housing is designed to be mounted directly onto a wall or a pole - no pole adaptors (PA) needed resulting in less installation cost
- "Best-in-Class by FAR": Delivers the lowest nuisance alarm rates, thus best alarm rate
- Remote access for configuration and management (via RS-485 databus) even over IP
- "Compass Inside": An integrated switchable compass enhances the 3D-anti-vandal feature to detect alignment changes
- 4 meters (13 ft) mounting height for minimal risk of vandalism
- Wide power supply range 10.5 to 30 $\rm V_{\rm nc}$ or 24 $\rm V_{\rm AC}$ (auto-sensing)
- All H-models have an internal heater with temperature compensation to prevent condensation on internal components
- No need for separate transmitter and receiver units PIR-technology allows for single-ended operation for lower installation cost
- Low installation and maintenance cost

Advanced Passive Infrared Detection Technology

After 25 years of positive results in favor of durable performance and longevity in harsh environments from PIR outdoor detector technology, it is now widely accepted to be well suited for perimeter protection in harsh environments.

- The area protected by the detector cannot be identified by an intruder due to the passive nature of the unit
- It's easily adaptable for small single detector installations up to large, high security multidetector applications



Xtralis Security Solutions Overview

Xtralis offers a powerful portfolio of perimeter, multi-site and enterprise security solutions that lead the industry in reliability and value. ADPRO by Xtralis technologies deliver unparalleled situational awareness from the edge of your facility to its very core, transforming your security program from reactive monitoring to proactive threat detection.

- Intrusion Detection and Perimeter Security
- Video Recording, Transmission and Storage
- Remote Monitoring/Central Monitoring Stations
- Access Control •
- **Enterprise Security**
- Traffic Detection
- Mobile Security Solutions

www.xtralis.com

The wavelength of infrared absorption of primary

atmospheric constituents

humans

compared to the wavelength of

infrared radiation produced by

UK and Europe +44 1442 242 330 D-A-CH +49 431 23284 1 The Americas +1 781 740 2223

Middle East +962 6 588 5622 Asia +86 21 5240 0077 Australia and New Zealand +61 3 9936 7000

Insure East +302 0 300 3022 ASIB +30 21 5240 UU// Australia and New Zealand +61 3 9936 7000 The contents of this document are provided on an "as is" basis. No representation or warranty (either express or implied) is made as to the completeness, accuracy or reliability of the contents of this document. The manufacturer reserves the right to change designs or specifications without obligation and without further notice. Except as otherwise provided, all warranties, express or implied, including without limitation any implied warranties of merchantability and fitness for a particular purpose are expressly excluded. Xtralis, the Xtralis logo. The Sooner You Know, VESDA-E, VESDA, ICAM, ECO, OSID, HeiTel, ADPRO, IntrusionTrace, LoiterTrace, ClientTrace, SmokeTrace, XOa, XOA, Trace, iCommand, iRespond, iCommission, IPIR, and FMST are trademarks and/or registered trademarks of Xtralis and/or its subsidiaries in the United States and/or other countries. Other brand names mentioned herein are for identification purposes only and may be trademarks and/ of their respective holder(s). Your use of this document does not constitute or create a licence or any other right to use the name and/or trademark and/ or tabel.

This document is subject to copyright owned by Xtralis. You agree not to copy, communicate to the public, adapt, distribute, transfer, sell, modify or publish any contents of this document without the express prior written consent of Xtralis. Doc. no. 25927 11

